

SUMMARY PROSPECTUS

January 1, 2025

T. ROWE PRICE

Overseas Stock Fund

Investor Class

I Class

Advisor Class

Z Class

TROSX TROIX PAEIX TRZSX

The Securities and Exchange Commission (SEC) has not approved or disapproved these securities or passed upon the adequacy of this prospectus. Any representation to the contrary is a criminal offense.

Before you invest, you may want to review the fund's prospectus, which contains more information about the fund and its risks. You can find the fund's prospectus, shareholder reports, and other information about the fund online at **troweprice.com/prospectus**. You can also get this information at no cost by calling **1-800-638-5660**, by sending an e-mail request to **info@troweprice.com**, or by contacting your financial intermediary. This Summary Prospectus incorporates by reference the fund's prospectus, dated January 1, 2025, as amended or supplemented, and Statement of Additional Information, dated January 1, 2025, as amended or supplemented.

Investment Objective(s)

The fund seeks long-term growth of capital through investments in the common stocks of non-U.S. companies.

Fees and Expenses

This table describes the fees and expenses that you may pay if you buy, hold, and sell shares of the fund. You may also incur brokerage commissions and other charges when buying or selling shares of the fund, which are not reflected in the table or example below.

Fees and Expenses of the Fund

rees and Expenses of the Fund						
	Investor	l Class	Advisor	Z		
	Class	Class	Class	Class		
Shareholder fees (fees paid directly from your investment)						
Maximum account fee	\$20 a	_	_	_		
Annual fur	nd operating	expenses				
(expenses the						
percentage of the			١			
	0.63 %	0.63 %	0.63 %	0.63 %		
Management fees	0.03 %	0.03 %	0.03 %	0.03 %		
Distribution and service (12b-1) fees	_	_	0.25	_		
2.04.104.101.14.10.101.101.101.101.101.10			0.20			
Other expenses	0.16	0.04	0.19	0.02		
Total annual fund operating expenses	0.79	0.67	1.07	0.65		
				(0.05.)h		
Fee waiver/expense reimbursement	_	_	_	(0.65) ^b		
Total annual found an anation						
Total annual fund operating						
expenses after fee waiver/expense						
reimbursement	0.79	0.67	1.07	0.00 ь		

^a Subject to certain exceptions and account minimums, accounts are charged an annual \$20 fee.

Example This example is intended to help you compare the cost of investing in the fund with the cost of investing in other mutual funds. The example assumes that you invest \$10,000 in the fund for the time periods indicated and then redeem all of your shares at the end of those periods, that your investment has a 5% return each year, and that the fund's operating expenses remain the same. The example also assumes that any current expense limitation arrangement remains in place for the period noted in the previous table; therefore, the figures have been adjusted to reflect fee waivers or expense reimbursements only in the periods for which the expense limitation arrangement is expected to continue. Although your actual costs may be higher or lower, based on these assumptions your costs would be:

b T. Rowe Price Associates, Inc., has contractually agreed to waive and/or bear all the Z Class' expenses (excluding interest; expenses related to borrowings, taxes, and brokerage; nonrecurring, extraordinary expenses; and acquired fund fees and expenses) in their entirety. T. Rowe Price Associates, Inc., expects this fee waiver and/or expense reimbursement arrangement to remain in place indefinitely, and the agreement may only be amended or terminated with approval by the fund's Board of Directors.

T. ROWE PRICE 2

	1	Year	3	Years	5	Years	1	0 Years
Investor Class	\$	81	\$	252	\$	439	\$	978
I Class		68		214		373		835
Advisor Class		109		340		590		1,306
Z Class		0		0		0		0

Portfolio Turnover The fund pays transaction costs, such as commissions, when it buys and sells securities (or "turns over" its portfolio). A higher portfolio turnover rate may indicate higher transaction costs and may result in higher taxes when the fund's shares are held in a taxable account. These costs, which are not reflected in annual fund operating expenses or in the example, affect the fund's performance. During the most recent fiscal year, the fund's portfolio turnover rate was 8.7% of the average value of its portfolio.

Investments, Risks, and Performance Principal Investment Strategies

The fund normally invests at least 80% of its net assets (plus any borrowings for investment purposes) in non-U.S. stocks. The fund expects to invest significantly outside the U.S. and to diversify broadly among developed markets and, to a lesser extent, emerging market countries throughout the world. In addition, the fund typically invests at least 65% of its net assets in stocks of large-cap companies. For purposes of determining whether the fund invests at least 80% of its net assets in non-U.S. stocks, the fund relies on MSCI Inc., a third-party provider of benchmark indexes and data services, or another unaffiliated data provider to determine the country assigned to a security. Any derivatives that provide exposure to the investment focus suggested by the fund's name, or to one or more market risk factors associated with the investment focus suggested by the fund's name, are counted (as applicable) toward compliance with the fund's 80% investment policy.

The fund takes a core approach to investing, which provides some exposure to both growth and value styles of investing. The adviser relies on a global research team to search for particularly promising stocks. The adviser selects stocks it believes have the most favorable combination of company fundamentals and valuation.

In selecting investments, the adviser generally favors companies with one or more of the following characteristics:

- · attractive business niche with potential for earnings growth;
- · attractive valuation relative to the company's peers or its own historical norm;
- · barriers to entry in its business;
- · seasoned management;
- · healthy balance sheet; and
- potential to grow dividends or conduct share repurchases.

The fund typically has significant investments in developed European countries, and select other developed countries.

At times, the fund may have a significant portion of its assets invested in the same economic sector.

Principal Risks

As with any fund, there is no guarantee that the fund will achieve its objective(s). The fund's share price fluctuates, which means you could lose money by investing in the fund. The principal risks of investing in this fund, which may be even greater in bad or uncertain market conditions, are summarized as follows:

International investing: Non-U.S. securities tend to be more volatile and have lower overall liquidity than investments in U.S. securities and may lose value because of adverse local, political, social, or economic developments overseas, or due to changes in the exchange rates between foreign currencies and the U.S. dollar. In addition, investments outside the U.S. are subject to settlement practices and regulatory and financial reporting standards that differ from those of the U.S. The risks of investing outside the U.S. are heightened for any investments in emerging markets, which are susceptible to greater volatility than investments in developed markets.

Market conditions: The value of the fund's investments may decrease, sometimes rapidly or unexpectedly, due to factors affecting an issuer held by the fund, particular industries, or the overall securities markets. A variety of factors can increase the volatility of the fund's holdings and markets generally, including economic, political, or regulatory developments, recessions, inflation, rapid interest rate changes, war, military conflict, acts of terrorism, natural disasters, and outbreaks of infectious illnesses or other widespread public health issues (such as the coronavirus pandemic) and related governmental and public responses (including sanctions). Certain events may cause instability across global markets, including reduced liquidity and disruptions in trading markets, while some events may affect certain geographic regions, countries, sectors, and industries more significantly than others. Government intervention in markets may impact interest rates, market volatility, and security pricing. These adverse developments may cause broad declines in market value due to short-term market movements or for significantly longer periods during more prolonged market downturns.

Large-cap stocks: Securities issued by large-cap companies tend to be less volatile than securities issued by small- and mid-cap companies. However, large-cap companies may not be able to attain the high growth rates of successful small- and mid-cap companies, especially during strong economic periods, and may be unable to respond as quickly to competitive challenges.

Investing style: Because the fund may hold stocks with either growth or value characteristics, it could underperform other funds that take a strictly growth or value approach to investing when one style is currently in favor. Growth stocks tend to be more volatile than the overall stock market and can have sharp price declines as a result of earnings disappointments. Value stocks carry the risk that the market will not recognize their intrinsic value for a long time (or at all) or that they are actually appropriately priced at a low level.

Investing in Europe: The European financial markets have experienced increased volatility due to concerns about economic downturns, political unrest, war, military conflict, economic

T. ROWE PRICE 4

sanctions, rising government debt levels, inflation, energy crises, and public health pandemics, and these events may continue to significantly affect all of Europe. The economies and markets of European countries are often connected and interdependent, and events in one country in Europe can have an adverse impact on other European countries. European economies could be significantly affected by, among other things, rising unemployment, the imposition or unexpected elimination of fiscal and monetary controls by member countries of the European Economic and Monetary Union, uncertainty surrounding the euro, the success of governmental actions to reduce budget deficits, and Russia's ongoing military conflict in Ukraine.

Investing in Asia: Many Asian economies have at various times been negatively affected by inflation, currency devaluations, an over-reliance on international trade and exports, particularly for certain commodities, political and social instability, and less developed financial systems and securities trading markets. Trade restrictions, unexpected decreases in exports, changes in government policies, expropriation and/or nationalization of assets, confiscatory taxation, or natural disasters could have a significant impact on companies doing business in Asia. The Asian region may be significantly affected by political unrest, military conflict, economic sanctions, and less demand for Asian products and services.

Investing in Japan: The Japanese economy has at times been negatively affected by government intervention and protectionism, excessive regulation, an unstable financial services sector, a heavy reliance on international trade, and natural disasters. Some of these factors, as well as a low economic growth rate relative to other advanced economies, other adverse political developments, increases in government debt, and changes in fiscal, monetary, or trade policies, may affect the Japanese economy.

Sector exposure: Issuers in the same economic sector may be similarly affected by economic or market events, making the fund more vulnerable to unfavorable developments in that economic sector than funds that invest more broadly.

Emerging markets: Investments in emerging market countries are subject to greater risk and overall volatility than investments in the U.S. and other developed markets. Emerging market countries tend to have economic structures that are less diverse and mature, less developed legal and regulatory regimes, and political systems that are less stable, than those of developed countries. In addition to the risks associated with investing outside the U.S., emerging markets are more susceptible to governmental interference, political and economic uncertainty, local taxes and restrictions on the fund's investments, less efficient trading markets with lower overall liquidity, and more volatile currency exchange rates.

Stock investing: Stocks generally fluctuate in value more than bonds and may decline significantly over short time periods. There is a chance that stock prices overall will decline because stock markets tend to move in cycles, with periods of rising and falling prices. The value of stocks held by the fund may decline due to general weakness or volatility in the stock markets in which the fund invests or because of factors that affect a particular company or industry.

Active management: The fund's overall investment program and holdings selected by the fund's investment adviser may underperform the broad markets, relevant indices, or other funds with similar objectives and investment strategies.

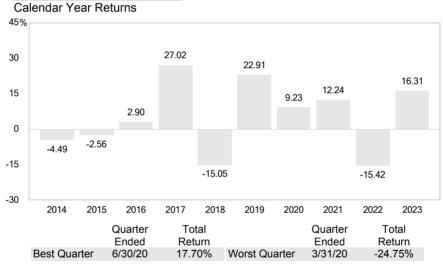
Cybersecurity breaches: The fund could be harmed by intentional cyberattacks and other cybersecurity breaches, including unauthorized access to the fund's assets, confidential information, or other proprietary information. In addition, a cybersecurity breach could cause one of the fund's service providers or financial intermediaries to suffer unauthorized data access, data corruption, or loss of operational functionality.

Performance

The following performance information provides some indication of the risks of investing in the fund. The fund's performance information represents only past performance (before and after taxes) and is not necessarily an indication of future results.

The following bar chart illustrates how much returns can differ from year to year by showing calendar year returns and the best and worst calendar quarter returns during those years for the fund's Investor Class. Returns for other share classes vary since they have different expenses.

OVERSEAS STOCK FUND



The fund's return for the nine months ended 9/30/24 was 11.47%.

The following table shows the average annual total returns for each class of the fund that has been in operation for at least one full calendar year. The fund's performance information included in the table is compared with a regulatory required index that represents an overall securities market (Regulatory Benchmark). In addition, the table may also include one or more indexes that more closely aligns to the fund's investment strategy (Strategy Benchmark(s)).

In addition, the table shows hypothetical after-tax returns to demonstrate how taxes paid by a shareholder may influence returns. After-tax returns are calculated using the historical highest individual federal marginal income tax rates and do not reflect the impact of state and local taxes. Actual after-tax returns depend on an investor's tax situation and may differ from those shown. After-tax returns shown are not relevant to investors who hold their fund shares through tax-

T. ROWE PRICE 6

deferred arrangements, such as a 401(k) account or an IRA. After-tax returns are shown only for the Investor Class and will differ for other share classes.

Average Annual Total Returns

			Desire de la cala	-1			
	Periods ended						
	December 31, 2023						
Investor Class	1 Year	5 Years	10 Years	Since inception	Inception date 12/29/2006		
Returns before taxes Returns after taxes on	16.31 %	8.19 %	4.36 %	—%	12/20/2000		
distributions Returns after taxes on distributions and sale	15.82	7.81	3.92	_			
of fund shares	10.22	6.56	3.47	_			
I Class					08/28/2015		
Returns before taxes	16.56	8.33	_	5.88			
Advisor Class					08/28/2015		
Returns before taxes	16.01	7.89	_	5.43			
Z Class					03/16/2020		
Returns before taxes	17.23	_	_	17.43			
Regulatory Benchmark* MSCI EAFE Index Net (reflects no deduction for fees or expenses)							
	18.24	8.16	4.28	5.73ª 15.50 ^b			
	10.24	0.10	4.20	15.50°			
Strategy Benchmark(s) Lipper International Large-Cap Core Funds Average							
_				5.35°			
	16.36	8.13	3.57	12.60 ^d			

^{*} Due to new SEC Rules on shareholder reporting, the fund adopted a new broad-based securities market index, referred to as the Regulatory Benchmark.

Updated performance information is available through troweprice.com.

Management

Investment Adviser T. Rowe Price Associates, Inc. (T. Rowe Price or Price Associates)

Investment Subadviser T. Rowe Price International Ltd (Price International)

Portfolio Manager	Title	Managed Fund Since	Joined Investment Adviser
	Chair of Investment		
Elias Chrysostomou	Advisory Committee	2024	2019

^a Return since 8/28/15.

b Return since 3/16/20.

^c Return since 8/31/15.

d Return since 3/31/20.

Purchase and Sale of Fund Shares

The Investor Class and Advisor Class generally require a \$2,500 minimum initial investment (\$1,000 minimum initial investment if opening an IRA, a custodial account for a minor, or a small business retirement plan account). Additional purchases generally require a \$100 minimum. These investment minimums generally are waived for financial intermediaries and certain employer-sponsored retirement plans submitting orders on behalf of their customers. Advisor Class shares may generally only be purchased through a financial intermediary or retirement plan.

The I Class requires a \$500,000 minimum initial investment per fund per account registration, although the initial investment minimum generally is waived or reduced for financial intermediaries, eligible retirement plans, certain accounts for which T. Rowe Price or its affiliates have discretionary investment authority, qualifying directly held accounts, and certain other types of accounts.

The Z Class is only available to funds managed by T. Rowe Price and other advisory clients of T. Rowe Price or its affiliates that are subject to a contractual fee for investment management services. There is no minimum initial investment and no minimum for additional purchases.

For investors holding shares of the fund directly with T. Rowe Price, you may purchase, redeem, or exchange fund shares by mail; by telephone (1-800-225-5132 for IRAs and nonretirement accounts; 1-800-492-7670 for small business retirement plans; and 1-800-638-8790 for institutional investors and financial intermediaries); or, for certain other accounts, by accessing your account online through troweprice.com.

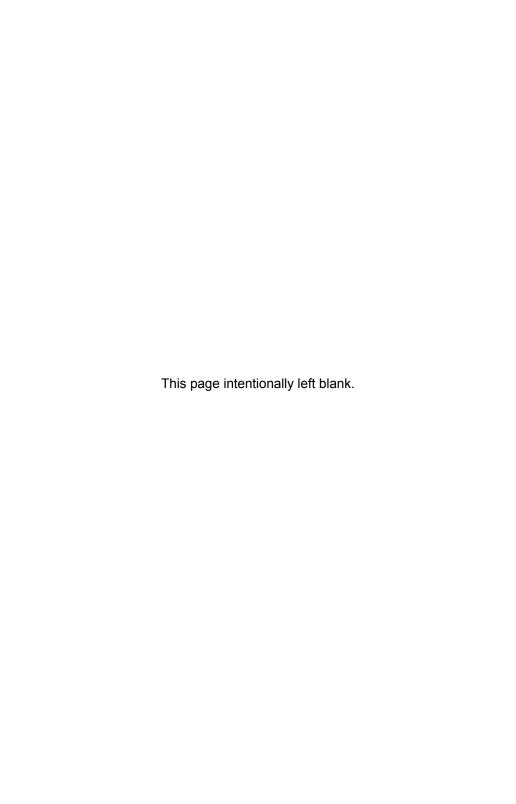
If you hold shares through a financial intermediary or retirement plan, you must purchase, redeem, and exchange shares of the fund through your intermediary or retirement plan. You should check with your intermediary or retirement plan to determine the investment minimums that apply to your account.


Tax Information


Any dividends or capital gains are declared and paid annually, usually in December. Redemptions or exchanges of fund shares and distributions by the fund, whether or not you reinvest these amounts in additional fund shares, generally may be taxed as ordinary income or capital gains unless you invest through a tax-deferred account (in which case you will be taxed upon withdrawal from such account).

Payments to Broker-Dealers and Other Financial Intermediaries

If you purchase shares of the fund through a broker-dealer or other financial intermediary (such as a bank), the fund and its related companies may pay the intermediary for the sale of fund shares and related services. These payments may create a conflict of interest by influencing the broker-dealer or other intermediary and your salesperson to recommend the fund over another investment. Ask your salesperson or visit your financial intermediary's website for more information.







T.RowePrice